ENDURA® GREASE MANAGEMENT

Compact Interceptor

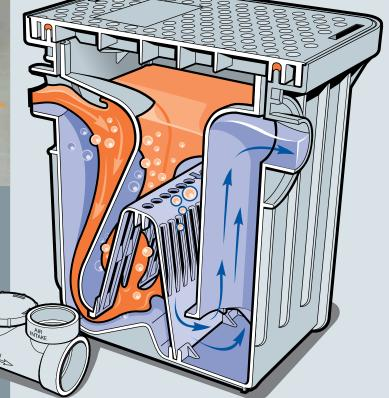


Sewer authorities and building owners spend millions of dollars every year combating grease accumulation in plumbing systems.

Grease accumulation causes sewer blockages and overflows. These overflows are a health risk to you, your employees, your customers and the general public. Injection molded in engineered thermoplastic, the Endura® Grease Interceptor provides restaurant operators the best value and performance on the market today.

The latest additions to the Endura family provide improved performance in a smaller footprint.

The line now includes 7gpm & 10gpm models with our 15gpm model moving to the same **compact** platform. All new models use a development of our patented baffle system to enhance separation performance at low flow rates. Based on end user feedback, these units also feature the new **EZ-Clean exterior tank profile**, a non-ribbed section for the lower two inches.





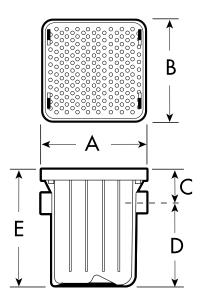
canplas



Grease Interceptor

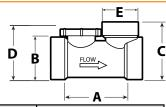
Contractor shall install a Canplas Endura® Grease Interceptor, Part No. _______ . **An accessible flow** control with a rate of ______ gpm will also be installed in accordance to manufacturer's instructions. The unit shall be comprised of engineered thermoplastics to withstand operational temperatures up to 220°F (104°C) and incorporate a lid with air tight seal and the capability of supporting 440 lbs. (200 Kgs). The unit will be supported by a 10 year manufacturer's extended warranty. The grease interceptor shall be certified to the current version of the PDI-G101 or CSA B481standards and where locally applicable to ASME112.14.3 and IAMPO listing will apply. Contractor shall provide two mechanical joint couplings to connect the grease interceptor.

DIMENSIONS



	7/14	10/20	15/30
	GPM/lbs	GPM/lbs	GPM/lbs
Α	14.5"	14.5"	14.5"
	(368mm)	(368mm)	(368mm)
В	17.5"	17.5"	17.5"
	(444mm)	(444mm)	(444mm)
C	3.5"	3.5"	3.5"
	(89mm)	(89mm)	(89mm)
D	12.8"	12.8"	12.8"
	(325mm)	(325mm)	(325mm)
E	16.3"	16.3"	16.3"
	(414mm)	(414mm)	(414mm)

FLOW CONTROL



Connection Iron Pipe Size (Solvent weld)	2″ h x h	
Α	3.94" (100 mm)	
В	Nom. Dia. 2" (50.8 mm)	
С	3.44" (87.4 mm)	
D	3" (76 mm)	
E	Nom. Dia. 1.5" (38.1 mm)	



Part No:	Description	CTN. QTY.
#3922107C 2" 7 GPM (.44 LPS)		1
#3922110C	2" 10 GPM (.63 LPS)	1
#3922115C	2" 15 GPM (.94 LPS)	1

CAPACITY

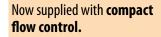
US Gallons Per Minute (GPM)	7	10	15 COMPACT
CAPACITY - Pounds	14	20	30
Litres Per Second (LPS)	0.44	0.63	0.94
CAPACITY - Kilograms	6.35	9.07	13.6
Average Efficiency % (ASME 112.4.3)	95.5%	92.5%	92.0%
Part Number	3907A02	3910A02	3915A02C
Grease Capacity lbs (Kg) actual	31.95 lbs (14.49 kgs)	38.1 lbs (17.28 kgs)	40.97 lbs (18.58 kgs)
Operating Temperature Capabilities	220°F (104°C)	220°F (104°C)	220°F (104°C)
Surface Load Capacity	440 lbs (200 kgs)	440 lbs (200 kgs)	440 lbs (200 kgs)
Unit Weight (Empty)	13.8 lbs (6.26 kgs)	13.8 lbs (6.26 kgs)	13.8 lbs (6.26 kgs)
Liquid Capacity	12.96 gal (49.06 L)	12.96 gal (49.06 L)	12.96 gal (49.06 L)
Connection size (mechanical)	2"	2"	2"

Components for:

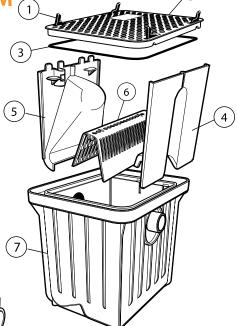
7GPM - 10GPM - 15GPM

3907A02 - 7GPM (0.44 LPS) 3910A02 - 10GPM (0.63 LPS) 3915A02C - 15GPM (0.94 LPS)

ITEM	Description	Part No:
1	- Latches	#3920A-9
2	- Reinforced polypropylene cover	#3910A-2
3	- Rubber gasket	#3910A-5
4	- Removable Outlet Baffle	#3910A-4
5	- Removable Inlet Baffle	#3920A03-3
6	- Directional Diffuser	#3910A-3
7	- One-piece tank	#3910A-1







Canplas - Separation Technologies P.O. Box 1800, 500 Veterans Drive Barrie, Ontario, Canada L4M 4V3 Tel: (705) 726-3361 **Toll Free: 1-800-461-5300**

Fax: (705) 726-2186



